

3-AXIS VERTICAL GENERAL MACHINING CENTER







DEM 4000

DEM series is a vertical machining center for 3-axis general machining with high rigidity structure. The model is designed very suitable for basic performance necessary for cutting processing.





FAITHFUL TO THE BASICS

DEM4000 has high rigidity structure for excellent basic cutting performance, High speed belt spindle of 8000 r / min, cam type, ATC magazine is adopted

NC SYSTEM WITH WIDE RANGE OF SPECIFICATIONS

DEM4000 has Fanuc and Mitsubishi CNC each CNC is optimized for the machine high performance.

BEST CAPACITY IN CLASS

DEM4000 has a table size of 650 x 400 mm, 400kg allowable specification.


BASIC STRUCTURE

Apply high rigidity structure cutting performance for basic cutting.

Travel distance x-axis **550** mm 21.7 inch Y-axis **400** mm 15.7 inch z-axis **450** mm 17.7 inch

Rapid traverse

x-axis
24 m/min 944.9 ipm
y-axis
24 m/min 944.9 ipm
z-axis
24 m/min 944.9 ipm



SPINDLE

High speed belt spindle is applied.

Max. spindle speed


8000 r/min

Max. spindle motor power

7.5 kW 10.1 Hp

Max. spindle torque

47.7 N.m 35.2 ft-lbs



MAGAZINE

From cam type to armless various magazine types are applied.

.....

Magazine

20 ea (CAM) **16** ea (ARMLESS) (OPTION)



CUTTING PERFORMANCE

End mills, face mills, drilling and tapping each machining provide high performance.

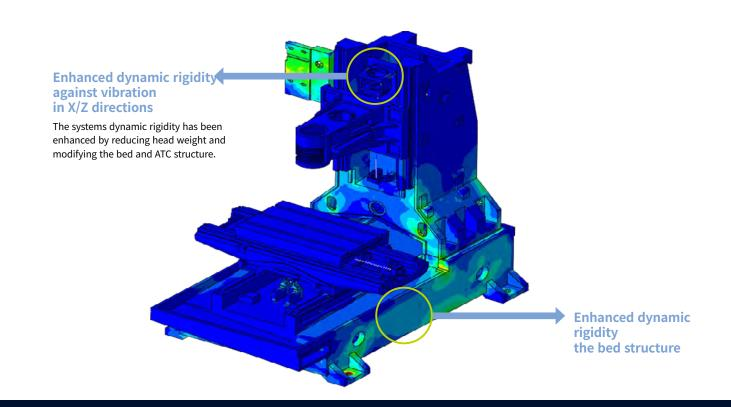
Powerful cutting

* The results, indicated in this catalogue are provides as example. They may not be obtained due to differences in cutting conditions and environmental conditions during measurement.

	Тар	Face mill (Ø80 mm Face mill)	
NC unit	Tool Diameter (mm (inch)) X Pitch (mm (inch))	Chip Removal Rate (cm³/min (inch³/min)) X Spindle Speed (r/min) X Feedrate (mm/min (ipm)) X Cutting Depth (mm (
	SM45C	SM45C	AL6061
DN Solutions Fanuc i Plus (8000 r/min)	M24 x 3.0 (M0.9 x 0.12)	207(81.5) x 1500 x 2700(106.3) x 1.2(0.1)	806(317) x 1500 x 6300(248) x 2.0(0.1)
Mitsubishi M80B (8000 r/min)	M20 x 2.5 (M0.8 x 0.1)	242(95) x 1500 x 2700(106.3) x 1.4(0.1) 260(102) x 1500 x 4050(159.4) x 1.0(0.1)	777(306) x 1500 x2700(106.3) x 4.5(0.2) 921(362) x 1500 x 7200(283.5) x 2.0(0.1)

HIGH RIGIDITY STRUCTURE DESIGN IMPROVES RELIABILITY

Improved machine structure and increased rigidity through FEM analysis provide stable machining conditions.



OPTIMAL DESIGN CONSIDERING CUSTOMER'S ENVIRONMENT

Easier equipment operation by achieving compact size considering installation in apartment-type factories or places with limited space.

1

Width	
2200 mm 86.6 inch	
Length	
1875 mm 73.8 inch	Height
Height	
2317 mm 91.2 inch	Width
Distance to table	
850 mm 33.5 inch	Length

STANDARD | OPTIONAL SPECIFICATIONS

A range of options is available to suit individual requirements.

Description	Features			DN Solutions Fanuc i Plus	Mitsubishi M80B
Spindle	MAX. SPINDLE	SPEED	8000 R/MIN	•	•
			BT40	•	•
	TOOL SHANK T	YPE	CAT40	0	0
Tool			DIN40	0	0
	TOOL STORAGE CAPACITY		20 EA	•	•
			16 EA	0	0
Coolout	FLOOD		0.25 KW_0.13 MPA_20 L/MIN	•	•
Coolant	TSC		2 MPa (1.5kW)	0	0
CHIP PAN, CHIP	CHIP PAN			•	•
CONVEYOR & BUCKET	CONVEYOR		SCREW(AUGER) TYPE CONVEYOR	0	0
	AUTO. WORKPIECE MEASUREMEN		RENISHAW / OMP60	0	0
			RENISHAW / OMI-2T_ONLY	0	0
			RENISHAW / OMI-2T_OMP60	0	0
			RENISHAW / OMI-2T_OMP60_OTS	0	0
	AUTO TOOL LE	NGTH	RENISHAW / TS27R	0	0
	MEASUREMEM	Т	RENISHAW / OMI-2T_OTS	0	0
	AIR GUN		-	0	0
ACCESSORIES	CALIBRATION BLOCK		-	0	0
			A LINE_1 PAIR	0	0
	PNEUMATIC FIXTURE INTERFACE		A LINE_2 PAIR	0	0
			A LINE_3 PAIR	0	0
	TEST BAR GAUGE		-	0	0
			GREASE PACK_1EA	0	0
	ADDITIONAL GREASE PACK		GREASE PACK_2EA	0	0
			GREASE PACK_3EA	0	0
			150 mm (5.9 inch)	0	0
	RAISING BLOCI	K	200 mm (7.9 inch)	0	0
			300 mm (11.8 inch)	0	0
	FLOOD COOLANT(2)	TANK CAPACITY	100 L	0	0
		PUMP MOTOR POWER	1.8 kW (2.4 Hp)	0	0
		FILTERATION	20 (TANK SCREEN FILTER)	0	0
		MAX. PRESSURE	0.69 MPa	0	0
		MAX. FLOWRATE	30 L/min	0	0
Customized special option	CONVEYOR	HINGED PLATE TYPE CONVEYOR	-	0	0
		SCRAPER TYPE CONVEYOR	-	0	0
	BUCKET TYPE / CAPACITY		ROTATION TYPE / 220	0	0
	4TH AXIS PREPARATION CABLING FOR SERVO/1-PNEUMATIC PIPING		FACTORY READY MADE	0	0
	4TH AXIS WITH CNC R.TABLE		Φ250 mm (Φ9.5 inch)	0	0
			DEPENDS ON THE TABLE	0	0
	ANCHORING		J-BOLT	0	0

* Please contact DN Solutions to select detailed steady rest specifications

Fire Safety
PrecautionsThere is a high risk of fire when using non-water-soluble cutting fluids, processing flammable materials,
neglecting the controlled and careful use of coolants and modifying the machine without the consent of
the manufacturer. Always check the SAFETY GUIDELINES carefully before using the machine.

• Standard • Optional X Not applicable

PERIPHERAL EQUIPMENT

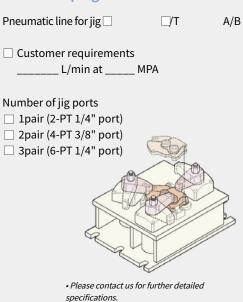
4-axis Auxiliary device Interface/Pneumatic Jig Line


- 4-axis Auxiliary device Interface
- Pneumatic jig line



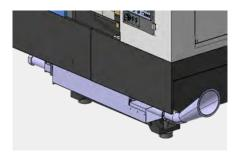
- DEM 4000 ecommendation Rotary Table : Ø200
- Pneumatic
- Auxiliary axes controller

Checklist for pneumatic lines for work clamping

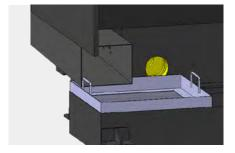





Through-spindle coolant system



Chip conveyor






Raised column(150mm)



Auto tool measurement device



Oil Skimmer



Auto door



Auto tool measurement device

DN SOLUTIONS FANUC i PLUS

DN Solutions Fanuc i Plus maximizes customer productivity and convenience.

10.4" Screen + New OP

I

16

*

íÍ.

DN Solutions Fanuc i Plus' operation panel enhances operating convenience by incorporating common-design buttons and layout. It features a Qwerty keyboard for fast and easy data input and operation.

E

DN Solutions Fanuc i Plus

10.4 inch color display

USB and PCMCIA card QWERTY keyboard

- EZ-Guide i standardErgonimic operator panel

iHMI touchscreen

iHMI provides an intuitive interface that uses a touchscreen for quick and easy operation.

Range of applications

Providing various applications related to planning, machining, improvement and utility, for customer convenience.



NUMERIC CONTROL SPECIFICATIONS

FANUC

Division	Specifications	DEM 4000
DIVISION	specifications	0i PLUS
Controlled axes		3 (X,Y,Z)
Simultaneously controlled axes		4 axes
Additional controlled Axis	Add 1 Axis (5th Axis)	Х
Fast data server		Х
Memory card input/output		•
USB memory input/output		•
Large capacity memory(2GB)*2	Note *2) Available Option only with 15" Touch LCD (iHMI Only)	Х
Embedded Ethernet		•
Fast Ethernet		0
Enhanced Embedded Ethernet function		ĕ
DNC operation	Included in RS232C interface.	Ŭ.
DNC operation with memory card		
Workpiece coordinate system	G52 - G59	
Addition of workpiece coordinate system	G54.1 P1 X 48 (48 pairs)	
Tool number command		T4 digits
Tilted working plane indexing command	G68.2 TWP	X
Al contour control I	G5.1 Q_, 40 Blocks	
Al contour control II	G5.1 Q , 200 Blocks	X
Al contour control II	G5.1 Q_, 600 Blocks	X
Al contour control II	G5.1 Q_, 1000 Blocks	X
High smooth TCP		X
EZ Guidei (Conversational Programming Solution)		0
iHMI with Machining Cycle	Note *1) Only with 15" Touch LCD standard	Х
EZ Operation package		X
CNC screen dual display function		X
FANUC MTConnect		0
FANUC OPC UA		0
	10.4" color LCD	•
Display unit	15" color LCD	X
	15" color LCD with Touch Panel	X
	640M(256KB)_500 programs	X
	1280M(512KB) 1000 programs	X
	2560M(1MB) 1000 programs	X
	5120M(2MB)_1000 programs	•
Part program storage size & Number of	10240M(4MB)_1000 programs	X
registerable programs	20480M(8MB) 1000 programs	X
0	2560M(1MB)_2000 programs	X
	5120M(2MB)_4000 programs	X
	10240M(4MB)_4000 programs	X
	20480M(8MB) 4000 programs	X

CONVENIENT OPERATION

Mitsubishi M80B

Provide an easy-to-use environment

- 15-inch wide display screen
- Touch screen
- (Can be operated while wearing gloves)

Mitsubishi M80B Features

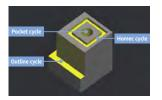
- USB & SD card available
- SD Card slot allows memory expansion up to 32GB
 QWERTY keyboard applied
- Easy to add buttons when option
- Newly designed operator panel for ease of use
- High speed high precision control 1:337 BLOCK
 High speed and high precision control 2:675 BLOCK



Easy operation functions




TOUCH SCREEN



3D SOLRID PROGRAM CHECK




NVAI MILL



G-CODE Guidance



ALARM / PARAMETER Guidance



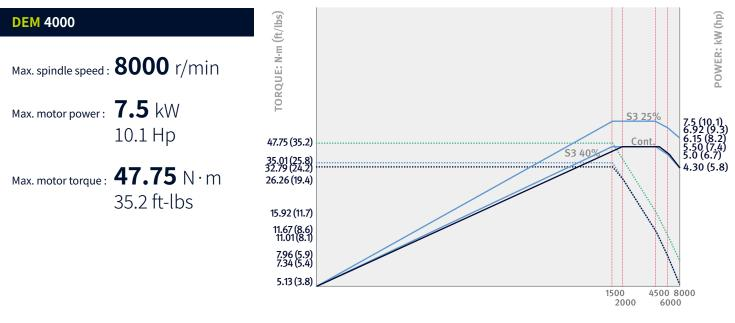
Manual Numerical Command Function

MITSUBISHI

NUMERIC CONTROL SPECIFICATIONS

Division	Item	Specifications	DEM4000	
			M80B	
Controlled axis	Number of Basic Control Axes (NC Axes)	3 (X,Y,Z)	X,Y,Z	
	Number of Simultaneous Contouring Control Axes		4 axes	
nput/Output	Front-side SD Card I/F [Up to 32GB]		•	
unctions and	Ethernet I/F		•	
evices	Display Unit-side Data Server I/F		•	
evices	Front-side USB Memory I/F [Up to 32GB]		•	
peration	High-speed Simple Program Check		•	
	Workpiece Coordinate System Selection (6 Sets)		•	
rogram input	Extended Workpiece Coordinate System Selection (48 Sets)	G54.1P1 to P48	•	
	Tool number command		T2 digits	
	High-speed Machining Mode I (G05P1) Maximum [kBPM]		●16.8	
	High-speed Machining Mode II (G05P2) Maximum [kBPM]		●67.5	
	High-accuracy Control (G61.1/G08)		\bullet	
	SSS Control		\bullet	
	Tolerance Control		\bullet	
eed Function	High-speed High-accuracy Control I (G05.1Q1) Maximum [kBPM]	337 BLOCK	●33.7	
	High-speed High-accuracy Control II (G05P10000) Maximum [kBPM]	675 BLOCK	●67.5	
	High-speed High-accuracy Control III (G05P20000) Maximum [kBPM]	1350 BLOCK	Х	
	Smooth Fairing		Х	
peration	Ethernet Connection		•	
uidance	Simple Programming (NAVI MILL/LATHE)		•	
unction	G code Guidance		•	
etwork	CC-Link Connection		•	
Others	Display unit	10.4" color LCD with Touch Panel	•	
	Part program storage size & Number of registerable programs	1280M(500KB)_1000 programs	•	

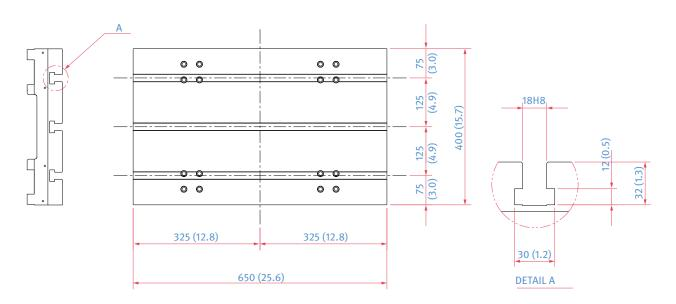
POWER | TORQUE



SPINDLE SPEED: r/min

TABLE DIMENSIONS

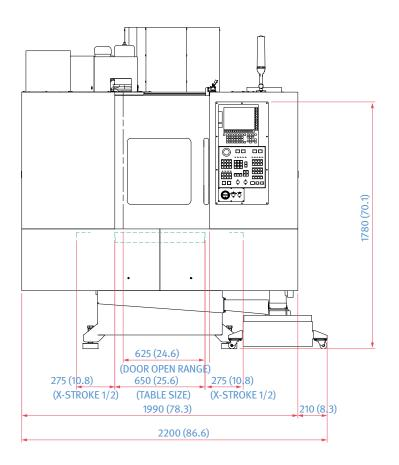
Unit:mm (inch)

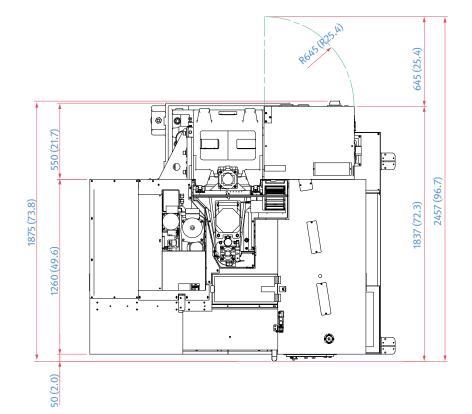


EXTERNAL DIMENSIONS

DEM 4000_CAM Type_ISO #40-20Tool

Unit:mm (inch)





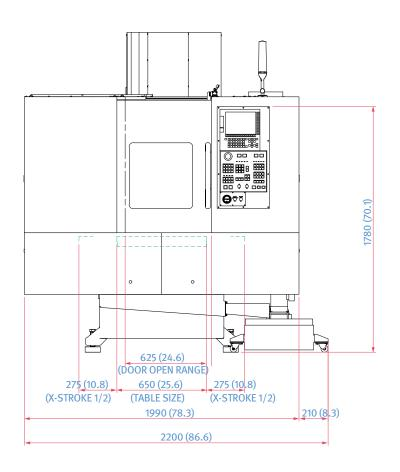


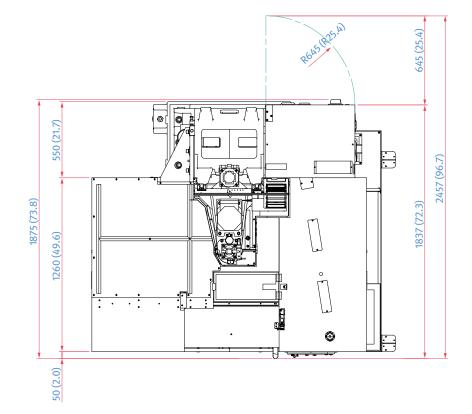
FRONT

EXTERNAL DIMENSIONS

DEM 4000_Armless Type_BT40-16Tool

Unit:mm (inch)





TOP

FRONT

MACHINE SPECIFICATIONS

Description		Unit	DEM 4000			
		Unit	DN Solutions Fanuc i Plus	Mitsubishi M80B		
		X axis	mm (inch)	550 (21.7)		
	Stroke	Y axis	mm (inch)	400 (15.7)		
Travel		Z axis	mm (inch)	450 (17.7)		
	Height Spindle to Table		mm (inch)	120 ~ 570 (4.7~22.4)		
		X axis	m/min (ipm)	24 (944.9)		
Faaduata	Rapid traverse	Y axis	m/min (ipm)	24 (944.9)		
Feedrate		Z axis	m/min (ipm)	24 (944.9)		
	Cutting feed		m/min (ipm)	12000 (472441.0)		
	Table size		mm (inch)	650 X 400 (25.6 X 15.7)		
Table	Max. Load		kg (lb)	400 (881.8)		
	Table type			T-SLOT (3-125 x 18H8)		
	Max speed		r/min	8000		
Coindle	Spindle taper			ISO #40, 7/24 TAPER		
Spindle	Max power		kW (Hp)	7.5 (10.1)		
	Max torque		N · m (ft-lbs)	47.7 (35.2)		
		Capacity	ea.	20		
		select type		Randon		
		Max diameter	mm (inch)	80 {125}* (3.1 {4.	9}*)	
	CAM type	Max length	mm (inch)	300 (11.8)		
		Max weight	kg (lb)	8.0 (17.6)		
Automatic		т-т-т	sec	1.6		
Tool Changer (ATC)		C-T-C	sec	4.0		
(ATC)		Capacity	ea.	16		
		select type		Fix		
		Max diameter	mm (inch)	80 {125}* (3.1 {4.9}*)		
	Armless Type	Max length	mm (inch)	300 (11.8)		
		Max weight	kg (lb)	8.0 (17.6)		
		т-т-т	sec	5.7		
		C-T-C	sec	7.7		
Power consumption			kVA	20.5 18.6		
			W	2200 (86.6)		
Machine size Machine weight			L	1875 (73.8)		
			н	2317 (91.2)		
			kg (lb)	3100 (6834.2) (CAM TYPE) 2900 (6393.3) (ARMLESS TYPE)		

RESPONDING TO CUSTOMERS ANYTIME, ANYWHERE

DN Solutions Global Network

DN Solutions provides systems-based professional support services, before and after the machine tool sale, by responding quickly and efficiently to customers. By supplying spare parts, product training, field service and technical support, we provide the expert care, attention and assistance our customers expect from a market leader.

	Global sales a	nd service support network	51	Technical centers Technical center, Sales support, Service support, Parts support			
	4	Corporations	200	Service posts			
	155	Dealer networks	3	Factories			
United States							

CUSTOMER SUPPORT AND SERVICES

We're there for you whenever you need us.

We help our customers operate at maximum efficiency by providing them with a range of tried, tested and trusted services - from pre-sales consultancy to post-sales support.



Field services

- On-site service
- Machine installation and testing
- Scheduled preventive maintenance
- Machine repair service



Training

- Programming, machine setup and operation
- Electrical and mechanical maintenance
- Applications engineering



Parts supply

- Supplying a wide range of original DN Solutions spare parts
- Parts repair service

Technical support

- Supports machining methods and technology
- Responds to technical queries
- Provides technical consultancy



Head Office 22F T Tower, 30, Sowol-ro 2-gil Jung-gu, Seoul, Korea, 04637 Tel +82-2-6972-0370/0350 Fax+82-2-6972-0400

DN Solutions America

19A Chapin Road, Pine Brook New Jersey 07058, United States Tel: +1-973-618-2500 Fax: +1-973-618-2501

DN Solutions Europe Emdener Strasse 24, D-41540

Dormagen, Germany Tel: +49-2133-5067-100 Fax: +49-2133-5067-111

DN Solutions India

No.82, Jakkuar Village Yelahanka Hobil, Bangalore-560064 Tel: + 91-80-2205-6900 E-mail: india@dncompany.com

dn-solutions.com

DN Solutions China Room 101,201,301, Building 39 Xinzhuan Highway No.258 Songjiang District China Shanghai (201612) Tel: +86 21-5445-1155 Fax: +86 21-6405-1472

Sales inquiry sales@dncompany.com

* For more details, please contact DN Solutions.

.....

* Specifications and information contained within this catalogue may be changed without prior notice.